Welcome to Sophomore Springboard

April 21, 2022 Conestoga Student Services

Agenda

- Timeline
- Mindset
- Admissions Tips
- Finding Your Fit
- College Testing

Timeline

Spring/Summer

- Reflect on your strengths, skills, and interests
- Make summer meaningful to you
- Transcript Review
- If you are ready, explore campuses
- Schedule Review

Fall of Junior Year

- Leadership/Impact
- PSAT (October)
- SCOIR
- College, Military, and Technical School visits
- College Admissions Evening (November)

Winter of Junior Year

 Individual Post-High School Planning meeting with counselor

Contraction of the second seco
SOL DIAN

CONESTOGA HIGH SCHOOL

200 IRISH RD BERWYN, PA 19312

Phone: (610) 240-1000

CEEB: 390295

COLOIND.	Accreditation: Commonwe		www.tesd.net
Stoga, Sam 200 Irish Road Berwyn, PA 10312 Date of Birth: 03/12/2004 Student ID: 2022000 Date Entered: 08/27/2018 Graduated:		CREDITS AND GRAI Credits Current GPA Year Earned Weighted 2019 6.95 3.92 2020 7.40 4.60 2021 6.60 4.97 Total Credits: 20.95	
LEVELS	GRADIN	GSCALE	SCHOOL DATA
H* - Honors/AP 90-100 = A H - Honors 80-89 = B X - Accelerated 70-79 = C A - Academic 65-69 = D 00-64 = F	O - Outstanding S - Satisfactory N - Needs Improvement U - Unsatisfactory P/F - Pass/Fail Conestors High School is :	WP - Withdraw Pass WF - Withdraw Fail MX - Medical Excuse TR - Transfer AU - Audit a Non-Ranking High School	Enrollment 9-12: 2336 Entering College: 98% Four-Year College: 95% Two-Year College: 3%
	Concorda Inga School 15		
World Lit H World History H Geom & Finite X Biology 1 H Spanish 3 X Finance Health/Fitness Phys Ed Core 9 3D Sculp/Mixed Media Sport/Nutr Grade 10	evel Grade Credit 85 1.00 87 1.00 84 1.00 93 1.00 93 1.00 93 1.00 96 0.50 S 0.20 88 0.50 98 0.25 .evel Grade Credit 97 1.00 95 1.00 95 1.00 95 1.00 96 0.50 93 0.50 93 0.50 93 0.50 93 0.50 93 0.50 94 0.50 95 0.20 S 0.20 S 0.20 S 0.20 S 0.20 99 0.50 99 0.50 99 0.50 99 0.50 99 0	Gi Course Lng/Cmp AP US Govt/Pol AP Psych Analys AB Chemistry1 Conv Span 5 Ext Exp PE Ext Exp PE Ext Exp PE CCT	rade 11 Level Grade Credit H 98 1.00 H* 92 1.00 H* 99 1.00 H 91 1.00 H 95 1.00 H 96 1.00 S 0.20 S 0.20 O 0.20

Timeline

Spring/Summer

- Reflect on your strengths, skills, and interests
- Make summer meaningful to you
- Transcript Review
- If you are ready, explore campuses

Fall of Junior Year

- Class Schedule
- Leadership/Impact
- PSAT (October)
- SCOIR
- College, Military, and Technical School visits
- College Admissions Evening (November)

Winter of Junior Year

 Individual Post-High School Planning meeting with counselor

Characteristics that Count

- Academic Achievement
- Intellectual Promise
- Quality of Writing
- Creative Thought
- Productive Discussion
- Faculty Respect
- Disciplined Habits
- Maturity
- Motivation
- Leadership
- Integrity
- Reaction to Setbacks
- Concern for Others
- Self-Confidence
- Initiative

Timeline

This Summer

- Reflect on your strengths, skills, and interests
- Make summer meaningful to you
- If you are ready, explore campuses
- Transcript Review
- Junior Year Schedule

Fall of Junior Year

- Leadership/Impact
- PSAT (October)
- SCOIR
- College, Military, and Technical School visits
- College Admissions Evening (November)

Winter of Junior Year

 Individual Post-High School Planning meeting with counselor

Mindset



Less High School Stress

Belief:

It's critical for students to do everything they can to maximize their options of being admitted to the most selective college possible.

HELPFUL? or HARMFUL?

Less High School Stress

Steve Becker



https://lesshighschoolstress.com/

Less High School Stress: Some Facts

Number of Students Graduating H.S.

Cla	ss of 1960	1.9 million
Cla	ss of 1970	2.9 million
Cla	ss of 1980	3.0 million
Cla	ss of 1990	2.6 million
Cla	ss of 2000	2.8 million
Cla	ss of 2010	3.4 million
Cla	ss of 2020	3.6 million

Source: National Center for Education Statistics

Less High School Stress: Some Facts In the past 20 years, the number of additional spots available at 12 of the *most highly selective* colleges has increased by...



Less High School Stress: The Bright Side!

- There are nearly 3,000 four-year colleges in the U.S.
- 98.9% of students are going to colleges other than Steve Becker's "MC25"
- Many of these students are like YOU, our Conestoga student...bright, motivated, and extremely capable.
- So, where are they? LOTS of places! And maybe surprisingly, many are at STATE schools.
- "The frenzy over college admission is not only harmful but also unnecessary, because the differences between more selective schools and those a bit less selective are much smaller than many people think." –Stevie B.

Less High School Stress: The Bright Side! • Which school has more top 5% math students in their freshman class?

Johns Hopkins OR U Maryland?

Georgetown OR U Maryland?

Rutgers OR Princeton?

Rutgers OR U Penn?

More Good News!

Business

Aetna	Wayne Sta
Airbnb	Rhode Isla
Amazon	Princeton
Apple	Auburn
CBS	Yale
Costco	San Diego
CVS	University
Dell Computers	U Texas (d
General Motors	Kettering l
H&R Block	University
Hershey	Shippensb
Merck	Penn State

ate

and School of Design

State

y of Pittsburgh

dropped out)

University

y of Dayton

burg University

te University enn Sta

More Good News!

Mayo Clinic Neurologists

mayoclinic.org 4/6/21

Bemidji State (00) U Wisconsin (00) Columbia Union College (01) U Virginia (01) U Pennsylvania (01) Harvard (02) Fordham U (02) U Kansas (02) Duke (03) Georgetown (03) Grove City College (03) Sewanee (04) Augustana College (04) U Tulsa (04) U Illinois (04) Oregon State U (05) U Texas-Austin (05) Case Western Reserve U (06) Emporia State U (06) U Minnesota (07) Cornell (07) Drew University (07) Wabash College (08)

Texas Tech (08) Nebraska Wesleyan U (09) Rice U (10) U Kentucky (10) UC San Diego (00) Westmont College (01) UC Los Angeles (01) Harvard (01) Dartmouth (02) Pacific Union College (02) Villanova U (02) U Utah (03) Princeton (03) Yale (03) Rockhurst U (03) Dartmouth (04) Vanderbilt (04) U Rochester (04) U Missouri-Kansas City (04) U Puerto Rico (05) UC Los Angeles (05) UC Los Angeles (06) U Florida (06)

Northeastern Illinois U (07) U Miami (07) St. Louis U (08) George Washington U (08) Missouri State U (09) Xavier U (09) Trinity College (10) U Notre Dame (11)

*Only 26% attended an MC25 school. How do colleges evaluate students for admission?


Admissions Tips

Finding Your Fit


Factors to consider:

- Close or far?
- Big or small?
- City or suburbs?
- Housing options?
- Majors?
- Activities?
- Availability of career resources?
- Cost? (Tuition, room & board)

Find a personal fit, academic fit, and financial fit.








College Testing

<u>Tests</u>

- PSAT October of junior year
- SAT and ACT Coke vs Pepsi (most commonly taken in junior year)
- TOEFL

Your value as a college applicant is not defined by a number on a test. Colleges consider a variety of factors when making admissions decisions.



College Testing FAQ

- How many times should I take the SAT or ACT?
- What if I do not test well?
- How do I know if a school is test optional?
- Do I need to spend hours and \$\$\$ preparing?

Final Thoughts

- We are all in a different place
- Post high school planning is like a long-term project
- Set specific times to discuss post high school planning
- Enjoy the journey!